HELI-22



ANTENNAS | HELI-22 SERIES

CIRCULAR POLARISED, BI-DIRECTIONAL MINE/TUNNEL

ANTENNA

Dual-band Wi-Fi; 2400 - 2500 MHz, 9 dBic; 5000 - 6000 MHz, 11 dBic





2400 - 2500 MHz 2.4GHz: 9 dBic

5000 - 6000 MHz 5GHz:11 dBic





Bi-Directional



2.4 - 2.5 GHz

 $5.0 - 6.0 \, \text{GHz}$















PPLICATION

AREA





2x2 MIMO

possible with RHC

& LHC

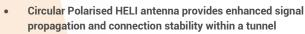


IP 65





-40°C to +80°C Fire Resistant



- Left-Hand Circular (LHC) & Right-Hand Circular (RHC) Polarised
- Bi-directional radiates in both directions in a tunnel
- Ruggedized water and dust ingress protected (IP 65)
- Ideal for Mining & Tunnel M2M and IoT deployments

Product Overview

The HELI-22 forms part of a series of Mini-HELI antennas. These antennas are only mini in size relative to their bigger brothers, the HELI-3, HELI-4 & HELI-8, but offer medium to high gain, which makes these antennas ideal for mining tunnels where IoT/M2M connectivity is deployed and can also be used for coverage into the stopes.

The HELI-22 is a dual-band 2.4 GHz and 5 GHz Wi-Fi antenna, radiating in both directions (i.e., bi-directional). This makes them ideal for the coverage of both Wi-Fi bands in mining and other type of tunnels. These antennas are typically used for the deployment of IoT within the tunnel to provide telemetry and mine automation. These antennas are available in both Left-hand Circular (LHC) & Right-Hand Circular (RHC) polarised antenna elements to provide optimal decorrelation within a MIMO deployment when using the BRKT-45, resulting in optimum performance. The decorrelation is due to the polarisation difference and spatial diversity, between the two antenna elements, which enhances MIMO performance and RF reliability within a mining tunnel. The dual-band Wi-Fi connection propagates around tunnel bends in a Non-Line of Sight scenario and provides immunity to many Wi-Fi signal disrupting objects and drilling machinery which such as trains appear to obscure the tunnel.

Features

- Four port 2.4 GHz and 5 GHz Wi-Fi antenna
- This antenna is especially designed for mining and other types of tunnels where rapid extension of network is required
- Bi-directional radiates in one direction in a tunnel
- Left & Right-Hand Circular Polarised

Application Areas

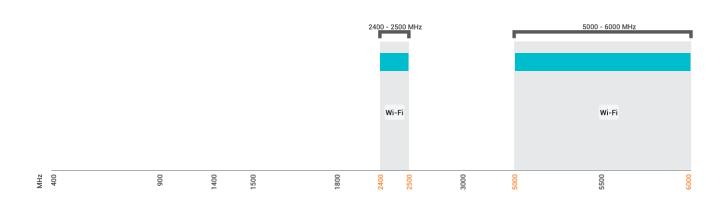
- Supplementing fibre/leaky feeder cable "Hotspots" to areas to enhance mobility or extend networks to inaccessible areas
- Underground telemetry and automation
- Creating of complete underground in tunnel wide data networks and internet/LTE connectivity
- Seamless connection to personnel using cellular phones and smart devices and tablets





Frequency Bands

The HELI-22 is a Wi-Fi / ISM antenna that works from \mid 2400 - 2500 MHz \mid and \mid 5000 - 6000 MHz \mid



Indicates the Wi-Fi bands on which HELI-22 works

Antenna Derivatives

Product Order Code (SKU)	A-HELI-0022-V3-01	A-HELI-0022-V3-02
Ports	4	4
SISO / MIMO	2x2 MIMO	2x2 MIMO
Coax Cable Type	RG-141	RG-141
Coax Cable Length	400 mm	400 mm
Connector Type	N-Type (M)	N-Type (M)
Included Mounting Bracket	A-BRKT-045-V2-01	A-BRKT-045-V2-01 and A-BRKT-047-V1-01
EAN	6009710921203	6009710921227

*The coax cables & connectors are factory mounted to the antenna



Pantone-424C

Electrical Specifications

2400 - 2500 MHz Frequency Bands: 5000 - 6000 MHz

9 dBic @ 2400 - 2500 MHz Gain (Max): 11 dBic @ 5000 - 6000 MHz

VSWR: <2:1

Feed Power Handling: 30 W

Input Impedance: 50 Ohm (nominal)

Polarisation: Circular Polarised (LHC or RHC)

0.84 dB /m @ 2400 MHz Coax Cable Loss: 1.47 dB/m @ 6000 MHz

DC Short: N/A

Product Box Content

A-HELI-0019-V3-01-L Antenna: A-HELI-0019-V3-01-R

Mechanical Specifications

Product Dimensions: 629 mm x 419 mm x 267 mm

Packaged Dimensions: 665 mm x 465 mm x 325 mm

Weight: 4.6 kg

Packaged Weight: 4.9 kg

Radome Material: UV Stable ASA

Radome Colour: Grev

Mounting Type: Ceiling mounted

Environmental Specifications, Certification & Approvals

Wind Survival: ≤120 km/h

Temperature Range (Operating): -40°C to +80°C

Environmental Conditions: Outdoor/Indoor

Water Ingress Protection Ratio/Standard: IP 65

Salt Spray: MIL-STD 810G/ASTM B117

Operating Relative Humidity: Up to 98%

5% to 95% - non-condensing Storage Humidity:

Storage Temperature: -40°C to +80°C

Enclosure Flammability Rating: UL 94-HB

IK 08 Impact Resistance:

Product Safety & Complies with CE and RoHS standards **Environmental:**



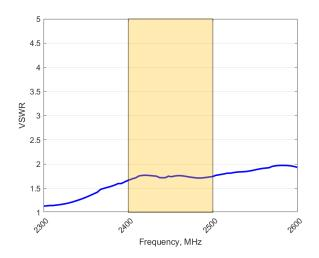






Antenna Performance Plots

VSWR: 2400 - 2500 MHz



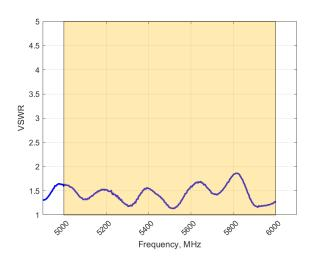
Voltage Standing Wave Ratio (VSWR)*

VSWR is a measure of how efficiently radio-frequency power is transmitted from a power source, through a transmission line, into a load. In an ideal system, 100% of the energy is transmitted which corresponds to a VSWR of 1:1.

The HELI-22 delivers superior performance across all bands with a VSWR of <2:1.

*VSWR measured with 400mm low loss cable

VSWR: 5000 - 6000 MHz



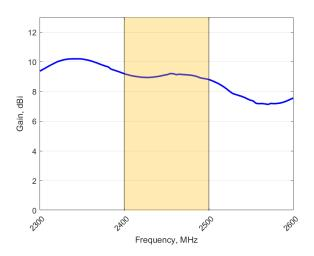
Voltage Standing Wave Ratio (VSWR)*

VSWR is a measure of how efficiently radio-frequency power is transmitted from a power source, through a transmission line, into a load. In an ideal system, 100% of the energy is transmitted which corresponds to a VSWR of 1:1.

The HELI-22 delivers superior performance across all bands with a VSWR of <2:1.

*VSWR measured with 400mm low loss cable

GAIN (EXCLUDING CABLE LOSS): 2400 - 2500 MHz

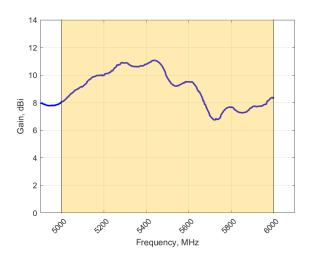


Gain⁺ in dBic

9 dBic is the peak gain across all bands from 2400 - 2500 MHz

+Antenna gain measured with circular polarised standard antenna

GAIN (EXCLUDING CABLE LOSS): 5000 - 6000 MHz



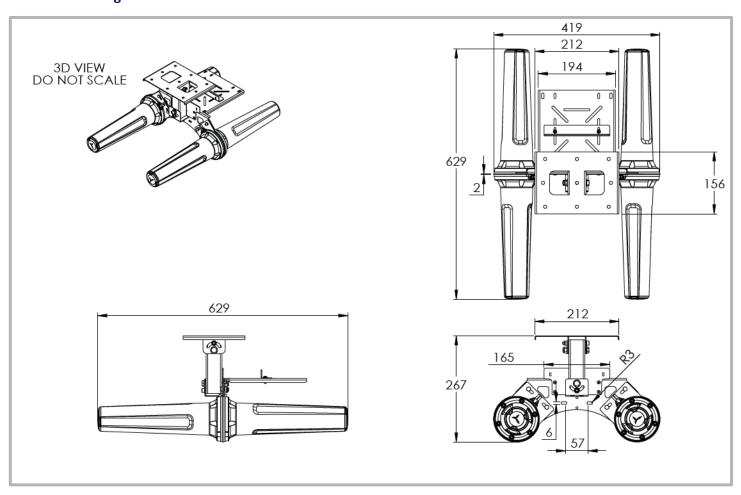
Gain⁺ in dBic

11 dBic is the peak gain across all bands from 5000 - 6000 MHz

†Antenna gain measured with circular polarised standard antenna



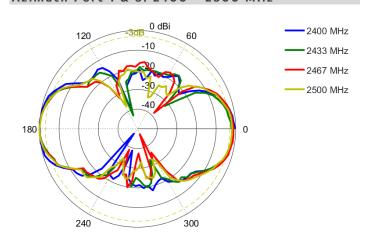
Technical Drawings



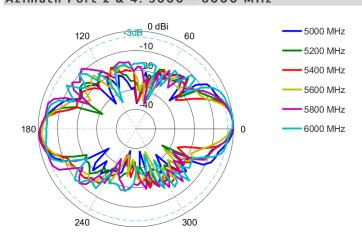


Radiation Patterns

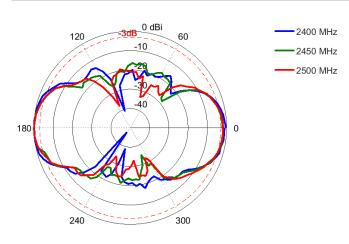
Azimuth Port 1 & 3: 2400 - 2500 MHz



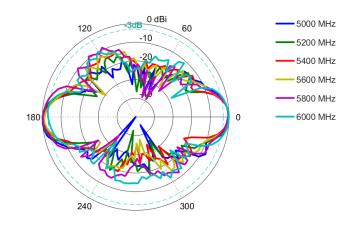
Azimuth Port 2 & 4: 5000 - 6000 MHz



Elevation Port 1 & 3: 2400 - 2500 MHz




Elevation Port 2 & 4: 5000 - 6000 MHz





Antenna Assembly Options



Complete assemblies available with antennas and brackets:

A-HELI-0022-V3-01 consists of:


- A-HELI-0019-V3-01-L _ Left-hand, Circular polarised bi-directional antenna
- A-HELI-0019-V3-01-R _ Right-hand, Circular polarised bi-directional antenna
- A-BRKT-045-V2-01 _ Ceiling Mount, swivel bracket

A-HELI-0022-V3-02 consists of:

- A-HELI-0019-V3-01-L _ Left-hand, Circular polarised bi-directional antenna
- A-HELI-0019-V3-01-R _ Right-hand, Circular polarised bi-directional antenna
- A-BRKT-045-V2-01 _ Ceiling Mount, swivel bracket
- A-BRKT-047-V1-01 _ Mine roof bolt attachment accessory



Mounting Options



Ceiling Mount

Multi directional swivel bracket for mounting the antenna to a ceiling.

This option uses A-BRKT-045-V2-01



Roof Bolt Mount (MIMO) - Optional

This optional 20mm roof bolt mounting bracket attachment is used in conjunction with BRKT-45 for mounting to standard mine roof bolts.

This option uses A-BRKT-047-V1-01.



Additional Accessories

See accessories technical specifications on www.poynting.tech

CONTACT POYNTING

Poynting Antennas (Pty) Ltd - Head Office

Unit 4, N1 Industrial Park, Landmarks Avenue, Samrand, 0157, South Africa Phone: +27 (0) 12 657 0050

E-mail: info@poynting.tech

International Email: sales-global@poynting.tech

Poynting Europe

Regus Business Center Neue Messe Riem Kronstadter Straße 4 81677 München Germany

Phone: +49 89 7453 9002

E-mail: sales-europe@poynting.tech

Poynting USA

1804 Owen Court, Suite 104, Mansfield, TX 76063 USA

Phone: +1 817 533-8130 E-mail: sales-us@poynting.tech